

Transport Outlook **Overview 2016**

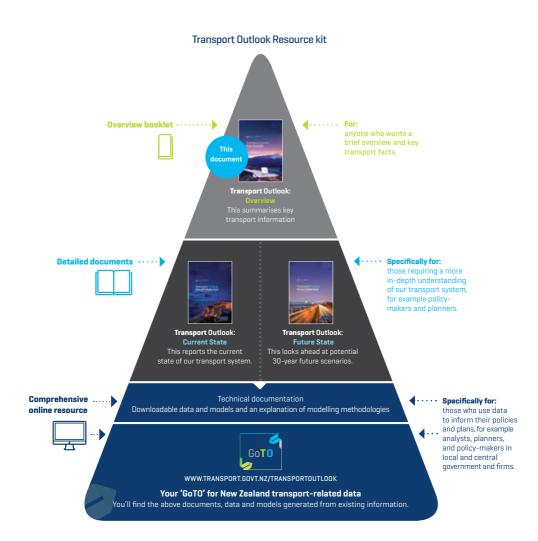
A summary of New Zealand's transport system



Your 'GoTO' for transport-related data June 2017

About this report

Transport plays a major role in New Zealand's society and economy. Transport contributes to job creation and our social, cultural, and sporting interactions, and it supports growth in international trade and tourism. This Transport Outlook Overview 2016 booklet provides a quick view of our transport system, and is part of the Transport Outlook resource kit. To explore these resources, visit www.transport.govt.nz/transportoutlook



Me mātau ki te whetū, i mua i te kōkiri o te haere

Before you set forth on a journey, be sure you know the stars

In the past, we referred to the stars to help show us the way.

Nowadays, we live in a world full of emerging technology – but knowing how to access the right data to help guide us forward is not easy.

This is why we have created this Transport Outlook.

It gathers, collates, and analyses different clusters of transport-related data to help us navigate where we should go.

We call this Transport Outlook our 'GoTO', as it will play an increasingly pivotal role in helping to steer the New Zealand transport sector forward.



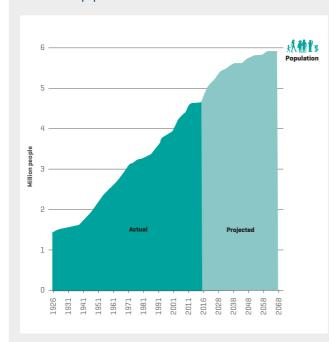
TRANSPORT.GOVT.NZ/ TRANSPORTOUTLOOK

Your 'GoTO' for transport-related data

Our transport system is facing growing demand

Our population is growing

New Zealand population¹



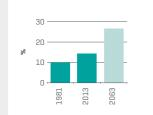
 A growing population lifts demand for transport services and use of infrastructure...

...but population distribution and growth are uneven: half of the population lives in the Auckland–Waikato– Bay of Plenty area

 Our population is ageing and more older people remain active in the work force, adding to demand for transport to work



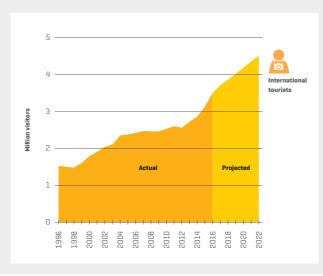
% of population aged 65+1



% of population aged 65+ in the workforce¹



At the other end of the age spectrum, younger New Zealanders have different lifestyles and attitudes: fewer young people are applying for their driver licence

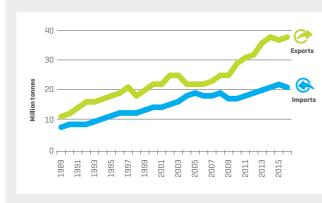


We're welcoming a lot more overseas visitors

International tourists visiting New Zealand¹²

Transport is important for our trade with the world





 \bigcirc

In terms of \$ value, our main export commodities are dairy products, meat, logs and wood, fruit, machinery and equipment, fish and seafood, and wine In terms of \$ value, our main import commodities are machinery and equipment, vehicles and parts, petroleum, textiles and plastics Over **36,000** aircraft arrived in New Zealand in 2016, just over double the number in 1998

On average planes are carrying more passengers



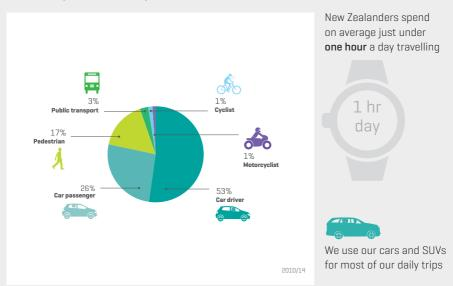
Tourism is a key sector for New Zealand: it creates demand for travel by air, rail, ferry, and road (buses and rental cars) and movement of goods to our tourism hotspots



- Over the last ten years our imports have increased by 17% and exports by 74% (by volume)
- Exports and imports are expected to keep growing and to be carried on much larger freight vessels
- Good rail and road connections to our ports and airports are important to support that growth

We travel in many different ways

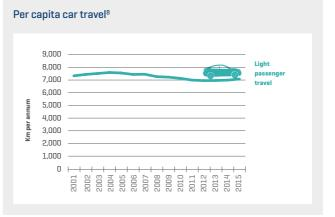
Use of transport modes for trips³



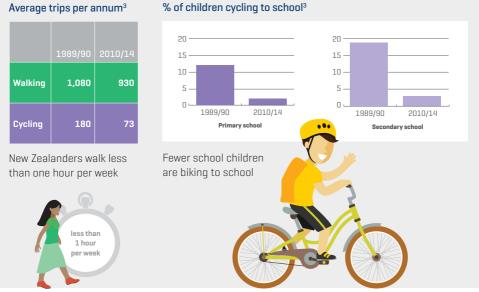
... our average per capita travel by car has been levelling off with a recent uplift (up over 2% since 2012)

Two-car households [**38.4%** of all households] are now more common than households with only one car [**37.6%** of all households]¹

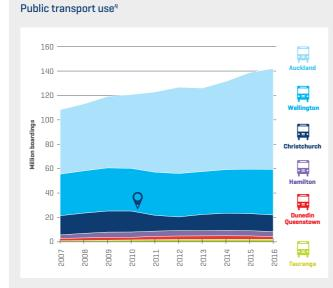




We're also walking and cycling less



We use public transport for 3% of all trips



- Public transport . use has been 1.1 increasing in Auckland and Wellington
- Growth in other cities is slower, or patronage is in decline
- O Christchurch patronage is yet to return to preearthquake levels



Air transport

Domestic airports

35 airports have scheduled domestic passenger services



International airports (international passengers)

International flights service five airports: Auckland, Wellington, Christchurch, Queenstown, and Dunedin



Hub airports (domestic passengers)

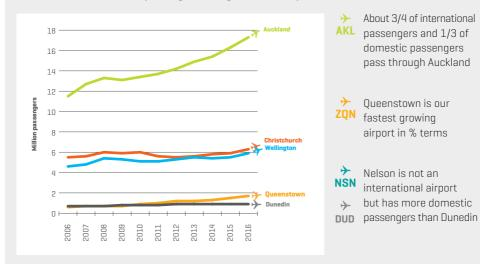


Auckland, Wellington, and Christchurch are hub airports: almost all domestic passengers pass through these airports

About **38 million** passengers used our airports in 2016: 25 million on domestic flights and 13 million on international flights

38 million





International and domestic passengers through our main airports⁵

Infrastructure

Sound airport infrastructure and land transport access are required to cope with growing passenger numbers

Air freight

Air freight carries less than 1% of our trade by volume, but about **16%** of our exports and **22%** of our imports by \$ value



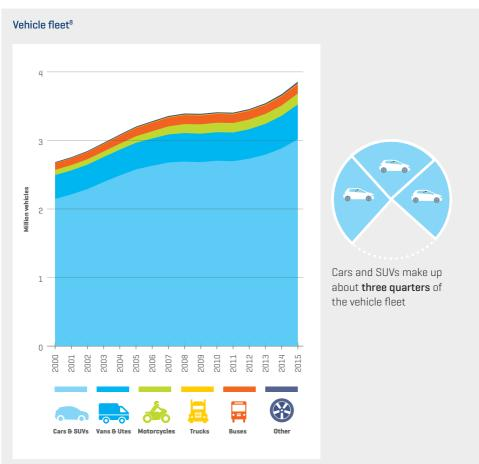
Largest airport

By \$ value, Auckland International Airport is our third largest export port and second largest import port¹



Road transport

Our vehicle fleet has grown by 44% since 2000



Electric vehicles

Electric vehicles [EVs] represent less than 0.1% of the vehicle fleet but registrations are increasing

The number of EVs more than doubled in 2016 to 2,430



New Zealand has 10,855 km of State highways and 84,150 km of local roads



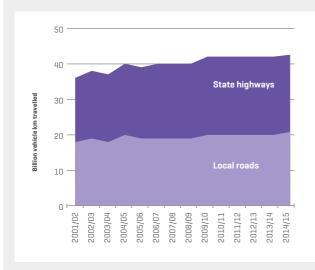
Why the increase?

Travel on the roads has increased with growth in the:

- population
- vehicle fleet
- tourism



Distance travelled on local roads and State highways⁸

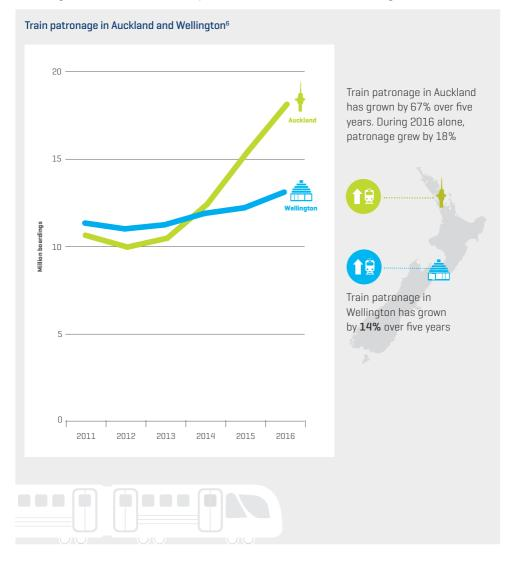


Waikato and the Bay of Plenty have the **highest density** of State highways; Southland has the **lowest**



Rail transport

Rail provides an important public transport service in Auckland and Wellington, and a long-distance service on weekdays between Palmerston North and Wellington



Auckland

Auckland train patronage has grown with service and infrastructure improvements

The new City Rail Link in Auckland will help support growth in the use of commuter rail



Long-distance passenger services Long-distance passenger services (Wellington to Auckland, Picton to Christchurch, Christchurch to Greymouth) cater increasingly to the tourist market

KiwiRail

KiwiRail carries both bulk commodities and container freight – its market share is about 16% of total road/ rail freight based on tonnage and distance travelled⁹

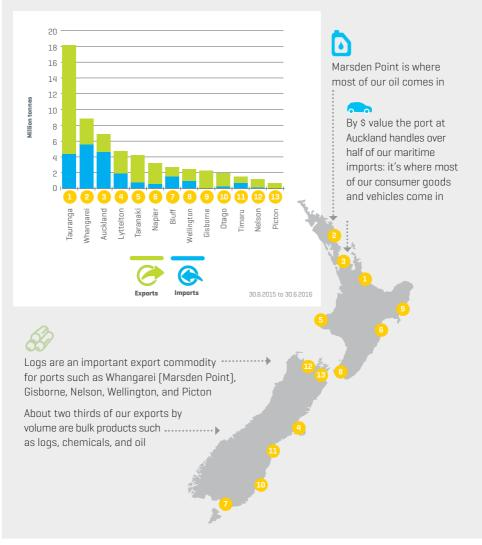
Maritime transport

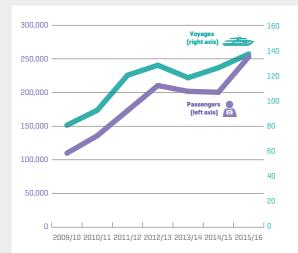
New Zealand ports

New Zealand has 13 ports:

- ten are container and bulk ports
- three handle bulk cargo only

Exports and imports from New Zealand ports¹





Cruise ships and passengers visiting New Zealand⁷

Our ports are welcoming a growing number of cruise ship passengers

Cruising is gaining in popularity, requiring infrastructure to cater for bigger cruise ships



Wellington-Picton ferries

The Wellington-Picton ferries play an important connecting role for freight, and carry about 1.1 million passengers each year – about one third are overseas tourists

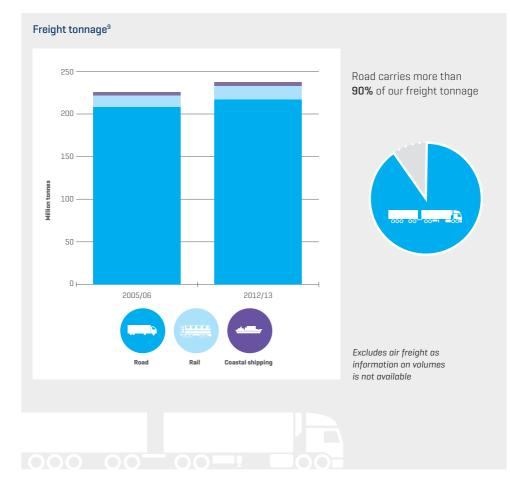


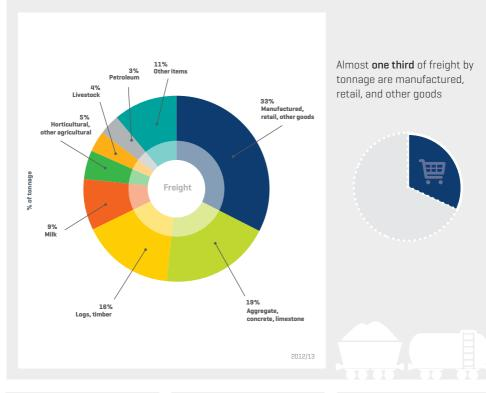
Freight

Vessels move 14% of our freight based on tonnage and distance travelled, mostly bulk commodities such as petroleum products and cement, around the coast and between islands

Freight movements

Freight is carried by road (trucks), rail, air, and on coastal vessels





Breakdown of freight commodities (% of tonnage)⁸

Localised movements

Freight movements are very localised: **77%** of freight tonnage is moved within the same region where it is sourced **77%**

Golden triangle

42% of freight tonnage is moved in the Auckland – Waikato – Bay of Plenty area



Between the main islands Only 2.2% of freight tonnage

is moved between the North and South Islands (mostly southwards)

More information

In this *Transport Outlook: Overview 2016* document we provide a quick view of our transport system.



The information comes mainly from the New Zealand *Transport Outlook: Current State 2016* report that summarises the state of our transport system across all modes. It is available at www.transport.govt.nz/transportoutlook along with further data and statistical indicators.

For further information, contact transportindicators@transport.govt.nz



Your 'GoTO' for current transport-related data

 Ministry of Business, Innovation and Employment for projecti 3 Ministry of Transport New Zealand Household Travel Surv 4 Auckland Transport, Greater Wellington Regional Council, Environment Canterbury, New Zealand Transport Agency 5 Airport annual reports and other public sources 6 Auckland Transport and Greater Wellington Regional Cou 7 Cruise New Zealand Ministry of Transport and Greater Wellington Regional Cou 7 Cruise New Zealand Ministry of Transport analysis 9 Ministry of Transport National Freight Demand Study sclaimer All reasonable endeavours are made to ensure the accuracy of the information in this document. However, the informati is provided without warranties of any kind including accurac completeness, timeliness, or fitness for any particular purpose. The Ministry of Transport excludes liability for any loss, damage, or expense, direct or indirect, and however caused, whether through negligence or otherwise, resulting from any person's or organisation's use of, or reliance on, the information provided in this document. Disclaimer details a available at www.transport.govt.nz. Dipyright Under the terms of the New Zealand Creative Commons Attribution 4.0 [BY] licence, this document, and the information contained within it, can be copied, distributed, adapted, and otherwise used provided that: the Ministry of Transport is attributed as the source of the material the material is not misrepresented or distorted through selective use of the material are not copied. Copyright details are available at www.transport.govt.nz. 		
 Ministry of Transport New Zealand Household Travel Surv Auckland Transport, Greater Wellington Regional Council, Environment Canterbury, New Zealand Transport Agency Airport annual reports and other public sources Auckland Transport and Greater Wellington Regional Cou Cruise New Zealand Ministry of Transport National Freight Demand Study Sclaimer All reasonable endeavours are made to ensure the accuracy of the information in this document. However, the informati is provided without warranties of any kind including accuracy of the information in this document. However, the informati is provided without warranties of any kind including accuracy of the information in this document. However, the informati is provided without warranties of any kind including accurate completeness, timeliness, or fitness for any particular purpose. The Ministry of Transport excludes liability for any loss, damage, or expense, direct or indirect, and however caused, whether through negligence or otherwise, resulting from any person's or organisation's use of, or reliance on, the information provided in this document. Disclaimer details a available at www.transport.govt.nz. Depyright Under the terms of the New Zealand Creative Commons Attribution 4.0 [BY] licence, this document, and the information contained within it, can be copied, distributed, adapted, and otherwise used provided that: the Ministry of Transport is attributed as the source of the material the material is not misrepresented or distorted through selective use of the material images contained in the material are not copied. Copyright details are available at www.transport.govt.nz. tation 	Sources	1 Stats NZ
 4 Auckland Transport, Greater Wellington Regional Council, Environment Canterbury, New Zealand Transport Agency 5 Airport annual reports and other public sources 6 Auckland Transport and Greater Wellington Regional Cou 7 Cruise New Zealand 8 Ministry of Transport analysis 9 Ministry of Transport National Freight Demand Study sclaimer All reasonable endeavours are made to ensure the accuracy of the information in this document. However, the informati is provided without warranties of any kind including accuracy completeness, timeliness, or fitness for any particular purpose. The Ministry of Transport excludes liability for any loss, damage, or expense, direct or indirect, and however caused, whether through negligence or otherwise, resulting from any person's or organisation's use of, or reliance on, the information provided in this document. Disclaimer details a available at www.transport.govt.nz. pryright Under the terms of the New Zealand Creative Commons Attribution 4.0 [BY] licence, this document, and the information contained within it, can be copied, distributed, adapted, and otherwise used provided that: the Ministry of Transport is attributed as the source of the material the material is not misrepresented or distorted through selective use of the material timages contained in the material are not copied. Copyright details are available at www.transport.govt.nz. tation Ministry of Transport [2017] New Zealand Transport Outlood Overview 2016 Wellington: Ministry of Transport published in June 2017 by the Ministry of Transport 		2 Ministry of Business, Innovation and Employment for projections
Environment Canterbury, New Zealand Transport Agency 5 Airport annual reports and other public sources 6 Auckland Transport and Greater Wellington Regional Cou 7 Cruise New Zealand 8 Ministry of Transport analysis 9 Ministry of Transport National Freight Demand Study sclaimer All reasonable endeavours are made to ensure the accuracy of the information in this document. However, the informati is provided without warranties of any kind including accuracy completeness, timeliness, or fitness for any particular purpose. The Ministry of Transport excludes liability for any loss, damage, or expense, direct or indirect, and however caused, whether through negligence or otherwise, resulting from any person's or organisation's use of, or reliance on, th information provided in this document. Disclaimer details a available at www.transport.govt.nz. pyyright Under the terms of the New Zealand Creative Commons Attribution 4.0 [BY] licence, this document, and the information contained within it, can be copied, distributed, adapted, and otherwise used provided that: • the Ministry of Transport is attributed as the source of the material • the material is not misrepresented or distorted through selective use of the material are not copied. Copyright details are available at www.transport.govt.nz. tation Ministry of Transport [2017] New Zealand Transport Outlood Overview 2016 Wellington: Ministry of Transport Published in June 2017 by the Ministry of Transport,		3 Ministry of Transport New Zealand Household Travel Survey
 5 Airport annual reports and other public sources 6 Auckland Transport and Greater Wellington Regional Cou 7 Cruise New Zealand 8 Ministry of Transport analysis 9 Ministry of Transport National Freight Demand Study sclaimer All reasonable endeavours are made to ensure the accuracy of the information in this document. However, the informati is provided without warranties of any kind including accurate completeness, timeliness, or fitness for any particular purpose. The Ministry of Transport excludes liability for any loss, damage, or expense, direct or indirect, and however caused, whether through negligence or otherwise, resulting from any person's or organisation's use of, or reliance on, the information provided in this document. Disclaimer details a available at www.transport.govt.nz. Dyyright Under the terms of the New Zealand Creative Commons Attribution 4.0 [BY] licence, this document, and the information contained within it, can be copied, distributed, adapted, and otherwise used provided that: the Ministry of Transport is attributed as the source of the material the material is not misrepresented or distorted through selective use of the material are not copied. Copyright details are available at www.transport.govt.nz. 		4 Auckland Transport, Greater Wellington Regional Council, Environment Canterbury, New Zealand Transport Agency
 6 Auckland Transport and Greater Wellington Regional Cou 7 Cruise New Zealand 8 Ministry of Transport analysis 9 Ministry of Transport National Freight Demand Study sclaimer All reasonable endeavours are made to ensure the accuracy of the information in this document. However, the informati is provided without warranties of any kind including accuracy completeness, timeliness, or fitness for any particular purpose. The Ministry of Transport excludes liability for any loss, damage, or expense, direct or indirect, and however caused, whether through negligence or otherwise, resulting from any person's or organisation's use of, or reliance on, the information provided in this document. Disclaimer details a available at www.transport.govt.nz. ppyright Under the terms of the New Zealand Creative Commons Attribution 4.0 [BY] licence, this document, and the information contained within it, can be copied, distributed, adapted, and otherwise used provided that: the Ministry of Transport is attributed as the source of the material the material is not misrepresented or distorted through selective use of the material are not copied. Copyright details are available at www.transport.govt.nz. 		
 8 Ministry of Transport analysis 9 Ministry of Transport National Freight Demand Study sclaimer All reasonable endeavours are made to ensure the accuracy of the information in this document. However, the informatia is provided without warranties of any kind including accuracy completeness, timeliness, or fitness for any particular purpose. The Ministry of Transport excludes liability for any loss, damage, or expense, direct or indirect, and however caused, whether through negligence or otherwise, resulting from any person's or organisation's use of, or reliance on, the information provided in this document. Disclaimer details a available at www.transport.govt.nz. Depyright Under the terms of the New Zealand Creative Commons Attribution 4.0 [BY] licence, this document, and the information contained within it, can be copied, distributed, adapted, and otherwise used provided that: the Ministry of Transport is attributed as the source of the material the material is not misrepresented or distorted through selective use of the material images contained in the material are not copied. Copyright details are available at www.transport.govt.nz. 		6 Auckland Transport and Greater Wellington Regional Council
 9 Ministry of Transport National Freight Demand Study sclaimer All reasonable endeavours are made to ensure the accuracy of the information in this document. However, the information is provided without warranties of any kind including accuracy completeness, timeliness, or fitness for any particular purpose. The Ministry of Transport excludes liability for any loss, damage, or expense, direct or indirect, and however caused, whether through negligence or otherwise, resulting from any person's or organisation's use of, or reliance on, the information provided in this document. Disclaimer details a available at www.transport.govt.nz. Depyright Under the terms of the New Zealand Creative Commons Attribution 4.0 [BY] licence, this document, and the information contained within it, can be copied, distributed, adapted, and otherwise used provided that: the Ministry of Transport is attributed as the source of the material the material is not misrepresented or distorted through selective use of the material images contained in the material are not copied. Copyright details are available at www.transport.govt.nz. tation Ministry of Transport [2017] New Zealand Transport Outlood Dverview 2016 Wellington: Ministry of Transport, Published in June 2017 by the Ministry of Transport, 		7 Cruise New Zealand
sclaimerAll reasonable endeavours are made to ensure the accuracy of the information in this document. However, the informati is provided without warranties of any kind including accuracy completeness, timeliness, or fitness for any particular purpose. The Ministry of Transport excludes liability for any loss, damage, or expense, direct or indirect, and however caused, whether through negligence or otherwise, resulting from any person's or organisation's use of, or reliance on, the information provided in this document. Disclaimer details a available at www.transport.govt.nz.opyrightUnder the terms of the New Zealand Creative Commons Attribution 4.0 [BY] licence, this document, and the information contained within it, can be copied, distributed, adapted, and otherwise used provided that: 		8 Ministry of Transport analysis
of the information in this document. However, the information is provided without warranties of any kind including accurate completeness, timeliness, or fitness for any particular purpose. The Ministry of Transport excludes liability for any loss, damage, or expense, direct or indirect, and however caused, whether through negligence or otherwise, resulting from any person's or organisation's use of, or reliance on, the information provided in this document. Disclaimer details a available at www.transport.govt.nz.opyrightUnder the terms of the New Zealand Creative Commons Attribution 4.0 [BY] licence, this document, and the information contained within it, can be copied, distributed, adapted, and otherwise used provided that:• the Ministry of Transport is attributed as the source of the material• the material is not misrepresented or distorted through selective use of the material are not copied. Copyright details are available at www.transport.govt.nz.tationMinistry of Transport (2017) New Zealand Transport Outlood Overview 2016 Wellington: Ministry of Transport, Published in June 2017 by the Ministry of Transport,		9 Ministry of Transport National Freight Demand Study
 is provided without warranties of any kind including accurate completeness, timeliness, or fitness for any particular purpose. The Ministry of Transport excludes liability for any loss, damage, or expense, direct or indirect, and however caused, whether through negligence or otherwise, resulting from any person's or organisation's use of, or reliance on, the information provided in this document. Disclaimer details a available at www.transport.govt.nz. Under the terms of the New Zealand Creative Commons Attribution 4.0 [BY] licence, this document, and the information contained within it, can be copied, distributed, adapted, and otherwise used provided that: the Ministry of Transport is attributed as the source of the material the material is not misrepresented or distorted through selective use of the material are not copied. Copyright details are available at www.transport.govt.nz. 	Disclaimer	All reasonable endeavours are made to ensure the accuracy
 completeness, timeliness, or fitness for any particular purpose. The Ministry of Transport excludes liability for any loss, damage, or expense, direct or indirect, and however caused, whether through negligence or otherwise, resulting from any person's or organisation's use of, or reliance on, th information provided in this document. Disclaimer details a available at www.transport.govt.nz. Depyright Under the terms of the New Zealand Creative Commons Attribution 4.0 [BY] licence, this document, and the information contained within it, can be copied, distributed, adapted, and otherwise used provided that: the Ministry of Transport is attributed as the source of the material the material is not misrepresented or distorted through selective use of the material are not copied. Copyright details are available at www.transport.govt.nz. tation Ministry of Transport [2017] New Zealand Transport Outlood Overview 2016 Wellington: Ministry of Transport, Published in June 2017 by the Ministry of Transport, 		
purpose. The Ministry of Transport excludes liability for any loss, damage, or expense, direct or indirect, and however caused, whether through negligence or otherwise, resulting from any person's or organisation's use of, or reliance on, th information provided in this document. Disclaimer details a available at www.transport.govt.nz.ppyrightUnder the terms of the New Zealand Creative Commons Attribution 4.0 [BY] licence, this document, and the information contained within it, can be copied, distributed, adapted, and otherwise used provided that: • the Ministry of Transport is attributed as the source of the material • the material is not misrepresented or distorted through selective use of the material • images contained in the material are not copied. Copyright details are available at www.transport.govt.nz.tationMinistry of Transport [2017] New Zealand Transport Outlood Overview 2016 Wellington: Ministry of Transport, Published in June 2017 by the Ministry of Transport,		
Ioss, damage, or expense, direct or indirect, and however caused, whether through negligence or otherwise, resulting from any person's or organisation's use of, or reliance on, th information provided in this document. Disclaimer details a available at www.transport.govt.nz.opyrightUnder the terms of the New Zealand Creative Commons Attribution 4.0 [BY] licence, this document, and the information contained within it, can be copied, distributed, adapted, and otherwise used provided that: • the Ministry of Transport is attributed as the source of the material • the material is not misrepresented or distorted through selective use of the material are not copied. Copyright details are available at www.transport.govt.nz.tationMinistry of Transport [2017] New Zealand Transport Outlood Overview 2016 Wellington: Ministry of Transport, Published in June 2017 by the Ministry of Transport,		
 caused, whether through negligence or otherwise, resulting from any person's or organisation's use of, or reliance on, the information provided in this document. Disclaimer details a available at www.transport.govt.nz. Depyright Under the terms of the New Zealand Creative Commons Attribution 4.0 [BY] licence, this document, and the information contained within it, can be copied, distributed, adapted, and otherwise used provided that: the Ministry of Transport is attributed as the source of the material the material is not misrepresented or distorted through selective use of the material images contained in the material are not copied. Copyright details are available at www.transport.govt.nz. tation Ministry of Transport [2017] New Zealand Transport Outlood Overview 2016 Wellington: Ministry of Transport, Published in June 2017 by the Ministry of Transport, 		
from any person's or organisation's use of, or reliance on, the information provided in this document. Disclaimer details a available at www.transport.govt.nz.ppyrightUnder the terms of the New Zealand Creative Commons Attribution 4.0 [BY] licence, this document, and the information contained within it, can be copied, distributed, adapted, and otherwise used provided that: 		
 information provided in this document. Disclaimer details a available at www.transport.govt.nz. Under the terms of the New Zealand Creative Commons Attribution 4.0 [BY] licence, this document, and the information contained within it, can be copied, distributed, adapted, and otherwise used provided that: the Ministry of Transport is attributed as the source of the material the material is not misrepresented or distorted through selective use of the material images contained in the material are not copied. Copyright details are available at www.transport.govt.nz. tation Ministry of Transport [2017] New Zealand Transport Outlood Overview 2016 Wellington: Ministry of Transport, Published in June 2017 by the Ministry of Transport, 		
available at www.transport.govt.nz.		
Attribution 4.0 [BY] licence, this document, and the information contained within it, can be copied, distributed, adapted, and otherwise used provided that: the Ministry of Transport is attributed as the source of the material the material is not misrepresented or distorted through selective use of the material images contained in the material are not copied. Copyright details are available at www.transport.govt.nz. tation Ministry of Transport (2017) New Zealand Transport Outlood Overview 2016 Wellington: Ministry of Transport, Published in June 2017 by the Ministry of Transport,		
 information contained within it, can be copied, distributed, adapted, and otherwise used provided that: the Ministry of Transport is attributed as the source of the material the material is not misrepresented or distorted through selective use of the material images contained in the material are not copied. Copyright details are available at www.transport.govt.nz. tation Ministry of Transport (2017) New Zealand Transport Outlood Overview 2016 Wellington: Ministry of Transport, Published in June 2017 by the Ministry of Transport, 	Copyright	Under the terms of the New Zealand Creative Commons
 adapted, and otherwise used provided that: the Ministry of Transport is attributed as the source of the material the material is not misrepresented or distorted through selective use of the material images contained in the material are not copied. Copyright details are available at www.transport.govt.nz. tation Ministry of Transport (2017) New Zealand Transport Outlood Overview 2016 Wellington: Ministry of Transport, Published in June 2017 by the Ministry of Transport, 		
 the Ministry of Transport is attributed as the source of the material the material is not misrepresented or distorted through selective use of the material images contained in the material are not copied. Copyright details are available at www.transport.govt.nz. tation Ministry of Transport (2017) New Zealand Transport Outlood Overview 2016 Wellington: Ministry of Transport, Published in June 2017 by the Ministry of Transport, 		
 the material the material is not misrepresented or distorted through selective use of the material images contained in the material are not copied. Copyright details are available at www.transport.govt.nz. tation Ministry of Transport (2017) New Zealand Transport Outlood Overview 2016 Wellington: Ministry of Transport, Published in June 2017 by the Ministry of Transport, 		
 the material is not misrepresented or distorted through selective use of the material images contained in the material are not copied. Copyright details are available at www.transport.govt.nz. Ministry of Transport (2017) New Zealand Transport Outlool Overview 2016 Wellington: Ministry of Transport Published in June 2017 by the Ministry of Transport, 		
selective use of the material images contained in the material are not copied. Copyright details are available at www.transport.govt.nz. tation Ministry of Transport (2017) New Zealand Transport Outlood Overview 2016 Wellington: Ministry of Transport Published in June 2017 by the Ministry of Transport, 		
 images contained in the material are not copied. Copyright details are available at www.transport.govt.nz. Ministry of Transport (2017) New Zealand Transport Outlood Overview 2016 Wellington: Ministry of Transport Published in June 2017 by the Ministry of Transport, 		
Copyright details are available at www.transport.govt.nz.tationMinistry of Transport (2017) New Zealand Transport Outlood Overview 2016 Wellington: Ministry of Transport Published in June 2017 by the Ministry of Transport,		
tationMinistry of Transport (2017) New Zealand Transport Outlood Overview 2016 Wellington: Ministry of Transport Published in June 2017 by the Ministry of Transport,		
Overview 2016 Wellington: Ministry of Transport Published in June 2017 by the Ministry of Transport,		Copyright details are available at www.transport.govt.nz.
Published in June 2017 by the Ministry of Transport,	Citation	Ministry of Transport (2017) New Zealand Transport Outlook:
PO Box 3175, Wellington 6140, New Zealand		
		PO Box 3175, Wellington 6140, New Zealand
	ISBN	
978-0-478-07297-6 (print)		978-0-478-07297-6 (print)

Ministry of Transport, PO Box 3175, Wellington 6140 Tel: +64 4 439 9000 Email: transportoutlook@transport.govt.nz www.transport.govt.nz

New Zealand Government



TRANSPORT.GOVT.NZ/ TRANSPORTOUTLOOK