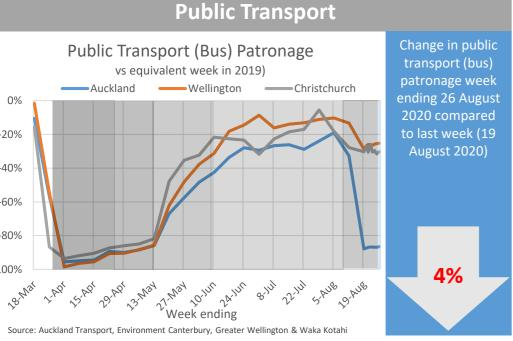
# **COVID-19 TRANSPORT SECTOR KEY INDICATORS – 31 August 2020**

The transport dashboard contains primarily key lag indicators. Therefore, the impact of COVID-19 may not necessarily be evident immediately in the graphs. This will be updated regularly and will focus on those indicators (or components of indicators) showing an increase or decrease, when compared to the previous year. The transport dashboard is supplementary to indicators captured in other COVID-19 dashboards, such as economic indicators.

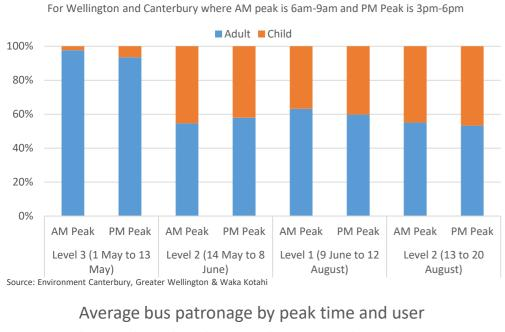


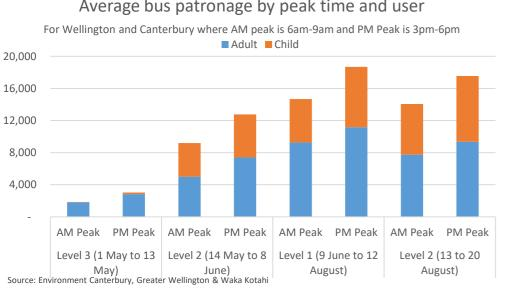
Average bus patronage by peak time and proportion of users

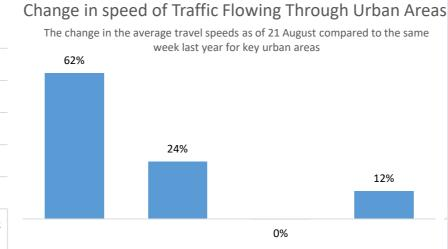
### Summary of impacts to the transport system:

- Comparisons to 2019 The week ending 26 April 2019 had two public holidays (Easter Monday and Anzac Day) and the week ending. Likewise, the week ending 7 June 2020 was the Queen's Birthday. This resulted in a significant change in travel patterns for those weeks (e.g. fewer people travelling for work, fewer services operating.
- Public transport For the week ending 26 August, combined bus patronage for Wellington and Christchurch was 28% lower compared to the equivalent week last year and 2% lower compared to the previous week this year (19 August 2020). Auckland bus patronage was 87% lower compared to the equivalent week last year and 9% lower compared to the previous week this year. Auckland train patronage was 91% lower compared to the equivalent week last year and 4% lower compared to the previous week this year. Auckland ferry patronage was 94% lower in the week ending 26 August compared to the equivalent week last year and 6% lower compared to the previous week this year.
- Road traffic For the week ending 21 August, average speeds were somewhat higher for most cities compared to the equivalent week last year, especially for Auckland. Traffic count data for the week ending 26 August supports this. Christchurch appears an exception as it has had no significant change in average speeds and traffic counts. Auckland average speeds were 62% higher and traffic counts were 39% lower compared to the equivalent week last year. Auckland average speeds were 20% higher and traffic counts were 37% lower compared to the previous week this year.
- Air travel For the week ending 26 August, international passenger arrivals were 98% lower compared to the equivalent week last year. International arrivals were no different compared to the previous week (ending 19 August).
- Rail freight For the week ending 23 August, KiwiRail's freight was 2% lower compared to the equivalent week last year and 10% higher compared to the previous week this year (16 August). [Note the apparent spike for 2 August 2020 is because of a significant drop in freight during the comparison week last year, 2019.]
- Cook Strait For the week ending 26 August 2020, truck boardings on the Interislander increased 6% compared to the previous week (ending 19 August) but passenger boardings were 1% higher compared to the previous week this year.
- Imports and Exports: Sea Imports were 8% lower and exports were 7% lower in June 2020 compared to June 2019. Fish exports seemed to have recovered to previous year levels in June 2020. Data is being processed for July.
- Motor Vehicle Registrations The total new and NZ-new registrations for the week ending August the 26th were 67% of the equivalent week in 2019; for EVs the equivalent percentage is 86%.
- Road fatalities As at midnight 30 August there were 202 road fatalities year to date, this is 28 fewer road fatalities than the same time last year.
- **Self-reported behaviours and attitudes** Since early April attitudinal surveys were conducted as part of Waka Kotahi's Sector Research Programme:
- The return to Alert Level 3/2 has seen a reduction in reported use for almost all transport modes, notably only 10% of respondents said they used a bus last week compared to an average of 16% during Alert Level 1. As expected, most of these changes relate to Auckland, such as:
- During the last week of Alert Level 1 27% of Auckland respondents said they used a bus this is now down to just 10%.
- Likewise, during the last week of Alert Level 1 17% of Auckland respondents said they used a taxi/Uber this is now down to just 8%.
- When asked why they had decreased their public transport usage, during Alert Level 1 on average 34% of Auckland respondents cited concerns about COVID-19 transmission – this is now up to 51% (which is even more than during Alert Level 4 where it averaged 49%).

Source: Waka Kotahi



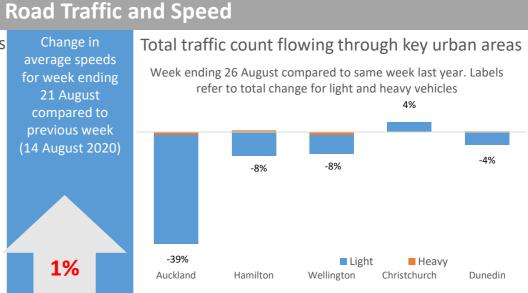




Source: Waka Kotahi

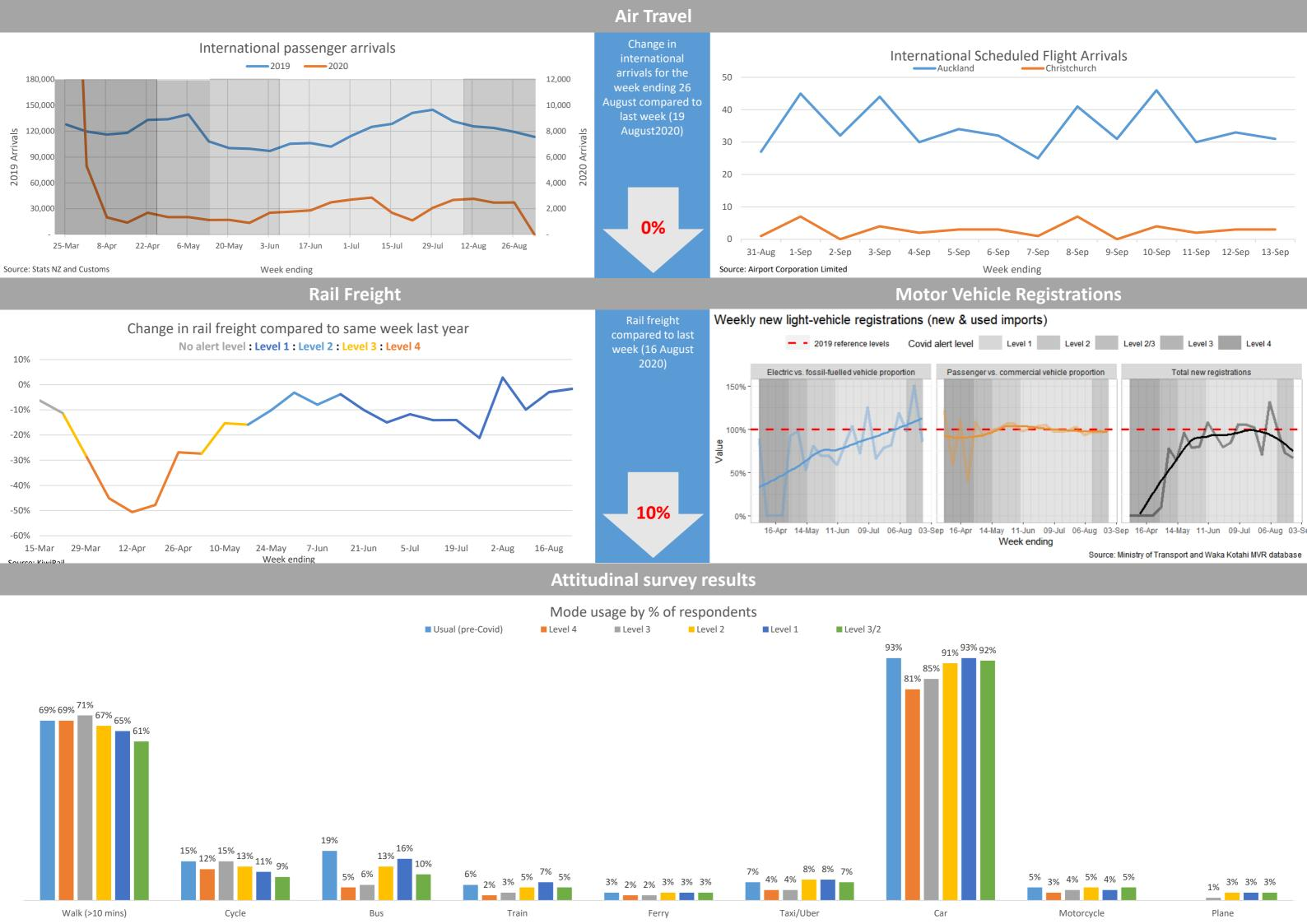
Christchurch



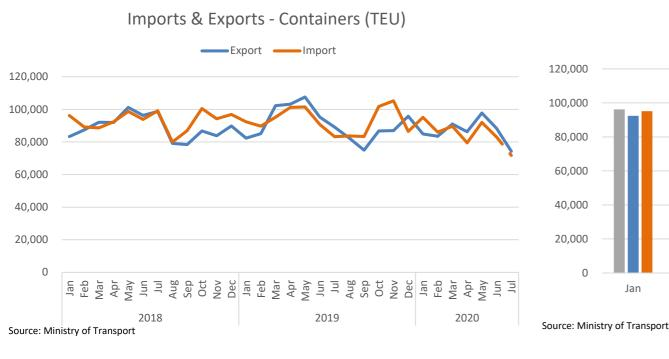


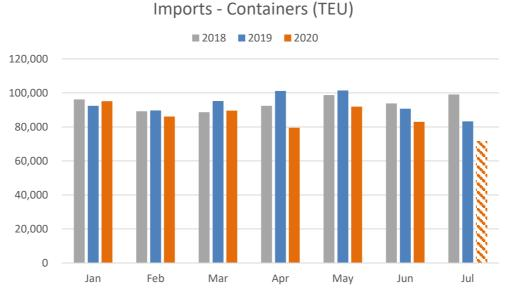
Change in overall traffic counts for week ending 26 August compared to previous week (19 August 2020)

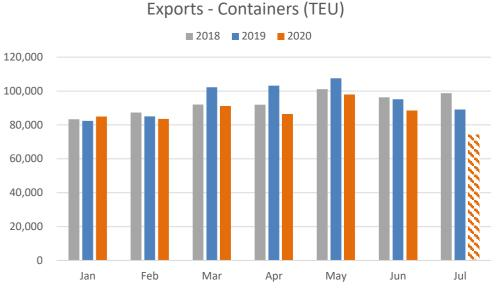
4%



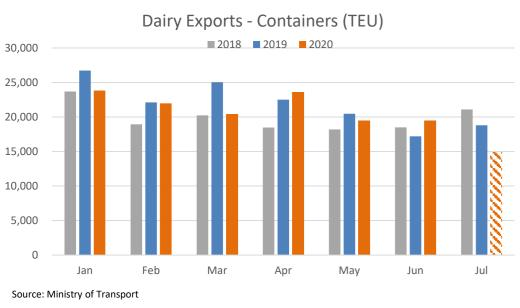
## **Imports and Exports - Sea**

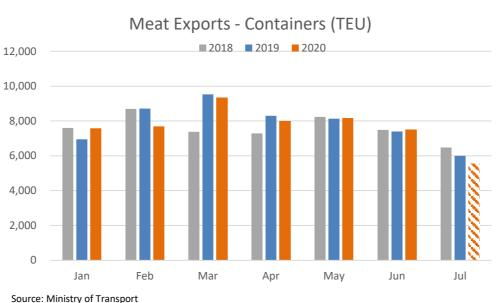


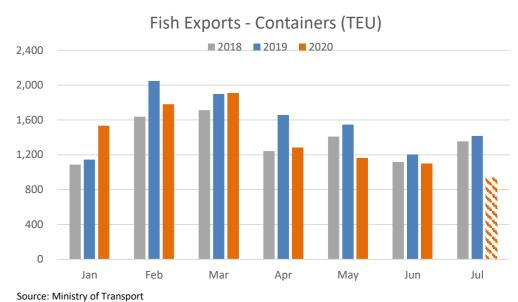




Source: Ministry of Transport







#### Data enquiries:

Please refer all enquiries relating to ACL data to the Ministry of Transport in the first instance. For all other enquiries, please contact data source organisation relating to data used to generate graphs in this dashboard. Please note: We are not responsible for the quality or accuracy of data from external sources.

Ministry of Transport Freight Information Gathering System (FIGS) data presented in the graphs in this dashboard are provisional only. This data can be found within a detailed quarterly update that will be published on the ministry website: <a href="https://www.transport.govt.nz/mot-resources/freight-resources/figs/">https://www.transport.govt.nz/mot-resources/freight-resources/figs/</a>

#### Key events:

- 28 February 2020 First case of COVID-19 in NZ.
- 16 March 2020 The New Zealand Government has announced temporary restrictions on travellers arriving in New Zealand from mainland China or Iran as a precautionary measure to protect against the spread of COVID-19. The restrictions prevent foreign nationals travelling from or transiting through mainland China or Iran from entering New Zealand. Cruise ships banned from entering until at least 30 June 2020.
- 20 March 2020 The New Zealand border is closed to anyone who is not a New Zealand citizen or permanent resident.
- 21 March 2020 Government announces COVID-19 alert system, and the country is initially set at Alert Level 2.
- 23 March Government moves country to Alert Level 3. Surge in demand for domestic air and inter-island services.
- 25 March A State of National Emergency is declared. At 11.59pm the country moves to Alert Level 4 and will remain at this level for at least four weeks.
- 26 March Public transport becomes free but can only be used by essential workers or for essential trips. Shared e-scooter services suspended.
- 27 March Domestic air travel and Cook Strait passenger services restricted to essential workers only.
- 3 April Foreign nationals returning home will be deemed "essential travel" and will be allowed to travel domestically (by air or land). Foreign governments can arrange charter flights to repatriate their citizens currently in New Zealand.
- 10 April Every Kiwi boarding a flight to return home will have to go into mandatory quarantine for 14 days, at least. This requirement, in a government facility, is a prerequisite for anyone entering the country.
- 16 April To support the movement of essential freight, non-essential freight that is already in the transport system can now be distributed and received, including de-vanning and delivery to businesses and customers. All freight can also enter and leave the country. The intention of the refinement is to clear the system so essential freight can move as freely as possible. This does not change the restrictions on non-essential businesses, who remain unable to trade under Alert Level 4, except to receive goods.
- 27 April 11.59pm New Zealand moves country to Alert Level 3.
- 13 May 11.59pm New Zealand moves to Alert Level 2.
- 8 June 11:59pm New Zealand moves to Alert Level 1, with no social distancing requirements on public transport.
- 12 August 12 noon Auckland moves to level 3 while the rest of New Zealand moves to Level 2
- 31 August 11.59pm Auckland moves to level 2.5 while the rest of New Zealand remains at Level 2